

Technical data sheet

CM230-L

Damper actuator for adjusting dampers in technical building installations

- Air damper size up to approx. 0.4 m²
- Torque motor 2 Nm
- Nominal voltage AC 100...240 V
- Control Open/close, 3-point



Technical data

Electrical data	Nominal voltage	AC 100240 V		
	Nominal voltage frequency	50/60 Hz		
	Nominal voltage range	AC 85264 V		
	Power consumption in operation	1.5 W		
	Power consumption in rest position	1 W		
	Power consumption for wire sizing	3 VA		
	Connection supply / control	Cable 1 m, 3 x 0.75 mm ²		
	Parallel operation	Yes (note the performance data)		
Functional data	Torque motor	2 Nm		
	Direction of motion motor	counter-clockwise rotation		
	Manual override	with magnet		
	Angle of rotation	0287.5°		
	Angle of rotation note	Without limitation: endless 315° with one end stop clip mounted on the actuator		
	Running time motor	75 s / 90°		
	Sound power level, motor	35 dB(A)		
	Mechanical interface	Universal shaft clamp 612.7 mm		
	Position indication	Mechanically, pluggable (with integrated magnet for gear disengagement)		
Safety data	Protection class IEC/EN	II, reinforced insulation		
	Protection class UL	II, reinforced insulation		
	Degree of protection IEC/EN	IP54		
	Degree of protection NEMA/UL	NEMA 2		
	Enclosure	UL Enclosure Type 2		
	EMC	CE according to 2014/30/EU		
	Low voltage directive	CE according to 2014/35/EU		
	Certification IEC/EN	IEC/EN 60730-1 and IEC/EN 60730-2-14		
	Certification UL	cULus according to UL60730-1A, UL60730-2-14 and CAN/CSA E60730-1 The UL marking on the actuator depends on the production site, the device is UL-compliant in any case		
	Mode of operation	Туре 1		
	Rated impulse voltage supply / control	2.5 kV		
	Pollution degree	3		
	Ambient temperature	-3050°C		
	Storage temperature	-4080°C		
	Ambient humidity	Max. 95% RH, non-condensing		
	Servicing	maintenance-free		
Weight	Weight	0.24 kg		



Â	 The device must not be used outside the specified field of application, especially not in aircraft or in any other airborne means of transport. Outdoor application: only possible in case that no (sea) water, snow, ice, insolation or aggressive gases interfere directly with the device and that it is ensured that the ambient conditions remain within the thresholds according to the data sheet at any time. Caution: Power supply voltage! Only authorised specialists may carry out installation. All applicable legal or institutional installation regulations must be complied during installation. The device may only be opened at the manufacturer's site. It does not contain any parts that can be replaced or repaired by the user. Cables must not be removed from the device. To calculate the torque required, the specifications supplied by the damper manufacturers concerning the cross-section, the design, the installation situation and the ventilation conditions must be observed. The device contains electrical and electronic components and must not be disposed of as household refuse. All locally valid regulations and requirements must be observed.
Product features	
Simple direct mounting	The actuator is mounted directly on the damper shaft (\emptyset 612.7 mm) with a universal shaft clamp and then secured with the anti-rotation clip, to prevent it from rotating. The anti-rotation clip Z-ARCM is included in the scope of delivery.
Manual override	Manual override with magnet possible (the gear is disengaged as long as the magnet adheres to the magnet symbol). The magnet for gear disengagement is integrated in the position indication.

Manual override	Manual override with magnet possible (the gear is disengaged as long as the magnet adheres to the magnet symbol). The magnet for gear disengagement is integrated in the position indication.
Adjustable angle of rotation	Adjustable angle of rotation with mechanical end stops.
High functional reliability	The actuator is overload protected, requires no limit switches and automatically stops when the end stop is reached.

Accessories

Ме

echanical accessories	Description	Туре		
	Shaft extension 170 mm Ø10 mm for damper shaft Ø 616 mm	AV6-20		
	Anti-rotation clip, Multipack 20 pcs.	Z-ARCM		
	End stop clip, Multipack 20 pcs.	Z-ESCM		
	Gear disengagement magnet, Multipack 20 pcs.	Z-MA		
	Position indicator, Multipack 20 pcs.	Z-PICM		

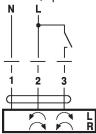
Electrical installation

Caution: Power supply voltage!

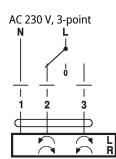
Parallel connection of other actuators possible. Observe the performance data.

Wiring diagrams

۸C	220	v	~	noi	n/	c١	^c	~
AC	230	۷,	υ	pei	1/	u	05	e







Cable colours: 1 = blue

- 2 = brown
- 3 = white

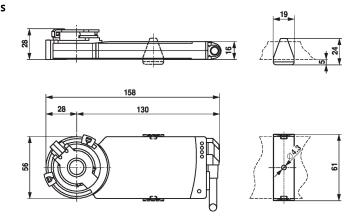


3/3

Dimensions

www.belimo.com

Dimensional drawings



Clamping range

Min. 32

OI		\mathbf{A}
612.7	6/8/10	612.7

CM230-L • en-gb • 2021-05-26 • Subject to change

Shaft length

